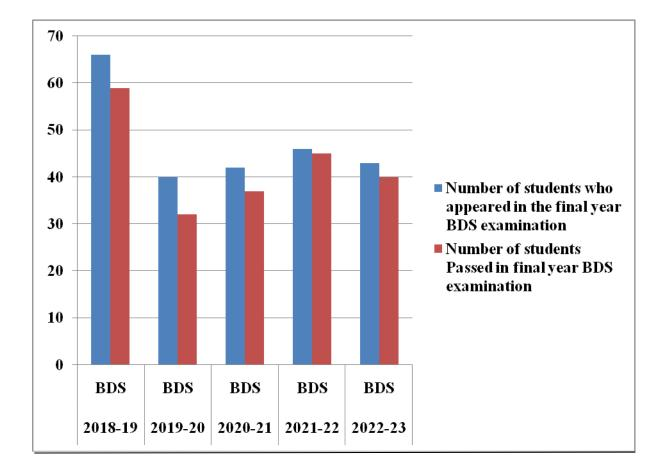
K.L.E SOCIETY'S INSTITUTE OF DENTAL SCIENCES, BANGALORE-22

ANNUAL REPORT OF EXAMINATION RESULTS AS PLACED BEFORE THE GOVERNING COUNCIL FOR THE LAST FIVE YEARS

<u>BDS</u>

Year	Programme code	Programme name	Number of students who appeared in the final year BDS examination	Number of students Passed in final year BDS examination	Pass %
2018-19		BDS	66	59	90%
2019-20		BDS	40	32	80%
2020-21		BDS	42	37	88%
2021-22		BDS	46	45	98%
2022-23		BDS	43	40	93%
AVERAGE%					

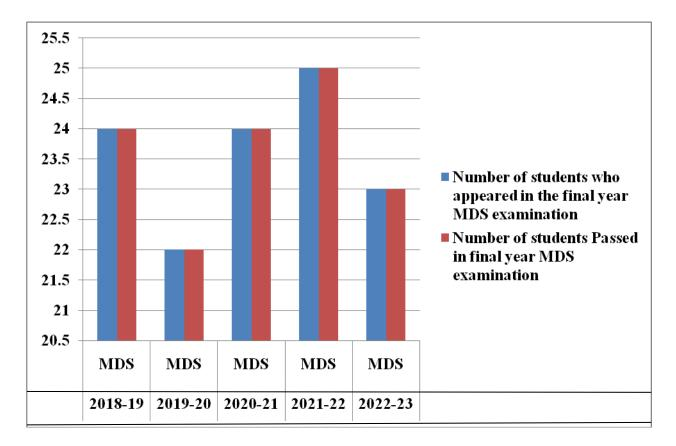


K.L.E SOCIETY'S INSTITUTE OF DENTAL SCIENCES, BANGALORE-22

ANNUAL REPORT OF EXAMINATION RESULTS AS PLACED BEFORE THE GOVERNING COUNCIL FOR THE LAST FIVE YEARS

<u>MDS</u>

Incremental performance in Pass percentage of final year students in the last five years						
Year	Programm e code	Programme name	Number of students who appeared in the final year MDS examination	Number of students Passed in final year MDS examination	Pass %	
2018-19		MDS	24	24	100%	
2019-20		MDS	22	22	100%	
2020-21		MDS	24	24	100%	
2021-22		MDS	25	25	100%	
2022-23		MDS	23	23	100%	
AVERAGE%						



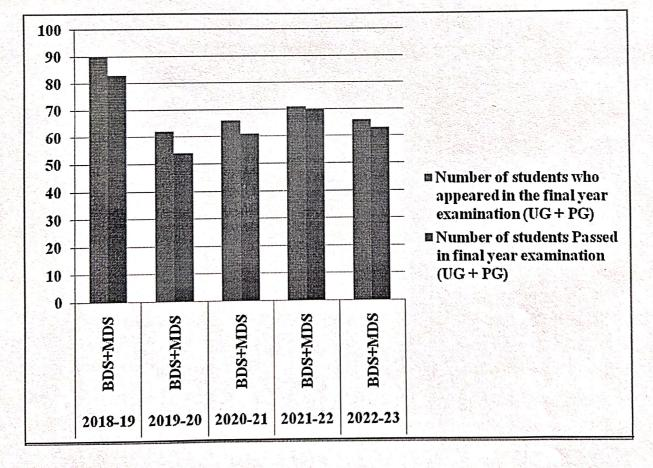
K.L.E SOCIETY'S INSTITUTE OF DENTAL SCIENCES, BANGALORE-22

20)

ANNUAL REPORT OF EXAMINATION RESULTS AS PLACED BEFORE THE GOVERNING COUNCIL FOR THE LAST FIVE YEARS

Incren	nental perfori	nance in Pass	percentage of final years	year students in the	e last live	
Year	Programme code	Programme name	Number of students who appeared in the final year examination (UG + PG)	Number of students Passed in final year examination (UG + PG)	Pass %	
2018-19		BDS+MDS	90	83	92%	
2019-20		BDS+MDS	62	54	87%	
2020-21		BDS+MDS	66	61	93%	
2021-22		BDS+MDS	71	70	99%	
2022-23	S. S.	BDS+MDS	66	63	96%	
AVERAGE%						





PRINCIPAL K.L.E. SOCIETY'S INSTITUTE OF DENTAL SCIENCES BANGALORE